

# **EDGECUMBE** DOCTOR 360°

### Introduction

This report is based on the Doctor 360° questionnaires completed by yourself and your colleagues.

Please download the Edgecumbe Doctor 360° Workbook to use alongside this report. You may download this from your account on the Doctor 360° online system. This will help you to interpret the feedback within the reports and to document the messages you take from them.

In this report your overall performance scores are presented on bar graphs comparing how you rated yourself to how your colleagues rated you. For each domain, your performance scores are broken down for each question, comparing your own rating with that of your peers, support/junior colleagues, our benchmark and percentile ranking.

The bar graphs also show the number of colleagues who rated each question and the range of ratings.

The feedback in this report will help you compare the standards of care you feel you deliver with how others perceive you. We recommend you ask your appraiser or counselling colleague to look through the report with you.

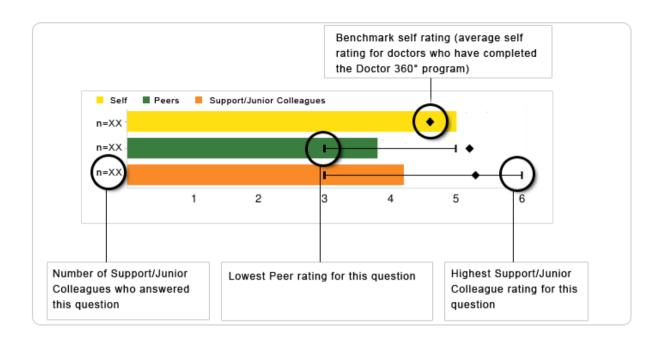
### **Understanding Your Report**

**Section 1** presents the ratings you gave yourself compared with the ratings from your colleagues for your overall effectiveness with regard to Knowledge, Skills and Performance; Safety and Quality; Communication, Partnership and Teamwork; and Maintaining Trust..

Each question was rated using the following scale:

- 6 => Extremely effective/excellent
- 5 => Very effective/very good
- 4 => Effective/good
- 3 => Mostly effective/satisfactory
- 2 => Partially effective/less than satisfactory
- 1 => Not effective/poor
- C/C => Cannot Comment

Section 2 provides more detail on the ratings you received for each domain of questions. Below is an annotated example of the charts that appear in this section.



#### **Benchmarks**

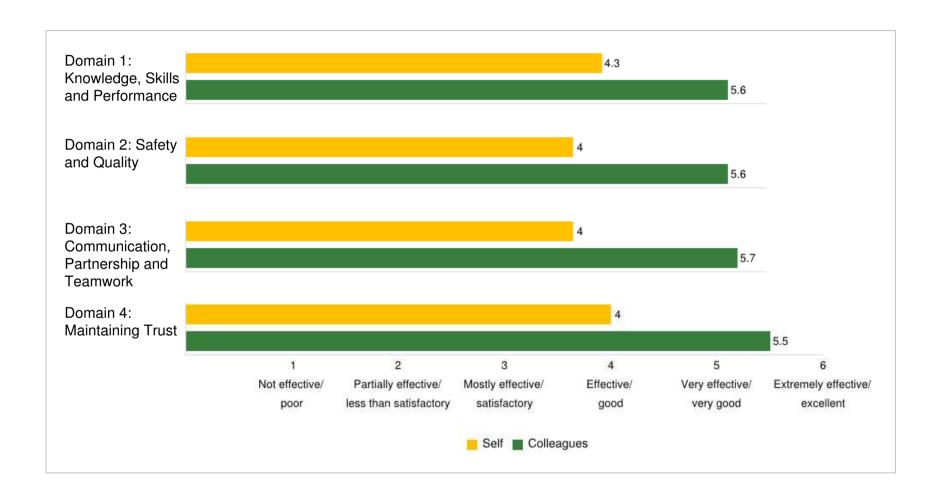
Our benchmark scores are made up of responses provided by general practice doctors, hospital doctors and their colleagues who have all completed the Edgecumbe Doctor 360° since February 2009. We hold overall benchmarks (e.g. for all doctors / colleagues who have provided responses) and benchmarks for particular specialties (e.g. Anaesthetics, Cardiology).

#### The benchmark type indicated in this report is: SPECIALTY SPECIFIC

Please be aware that the benchmark type on this report is fixed and cannot be changed.

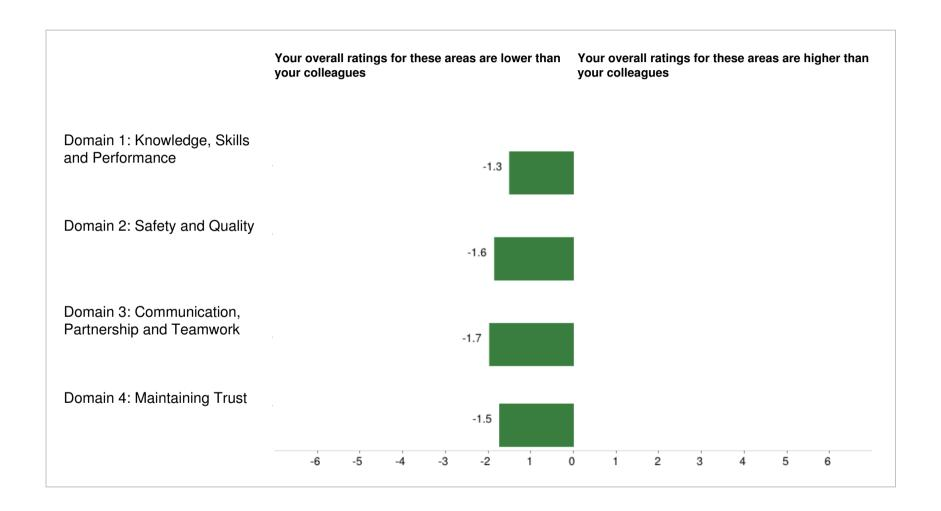
### **Overall Summary**

Your self-ratings and your colleagues' ratings of your overall effectiveness with regard to Domain 1: Knowledge, Skills and Performance, Domain 2: Safety and Quality, Domain 3: Communication, Partnership and Teamwork, and Domain 4: Maintaining Trust

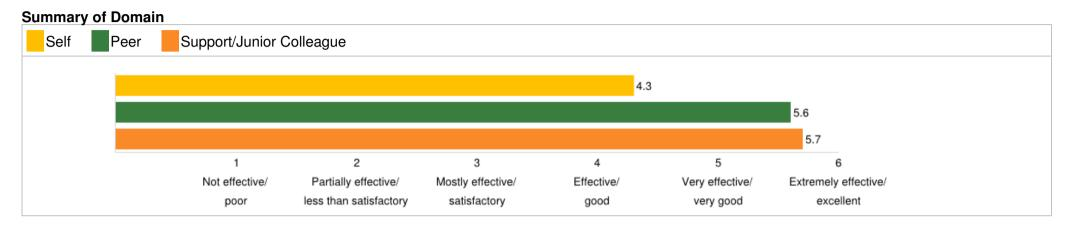


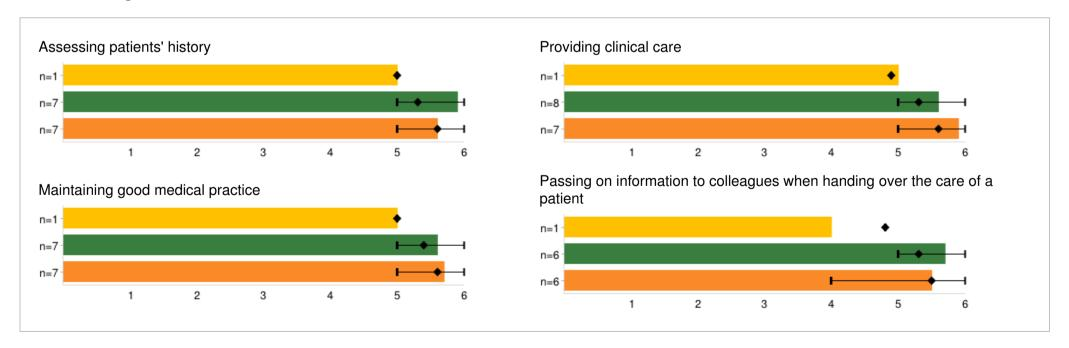
### Perception Gap

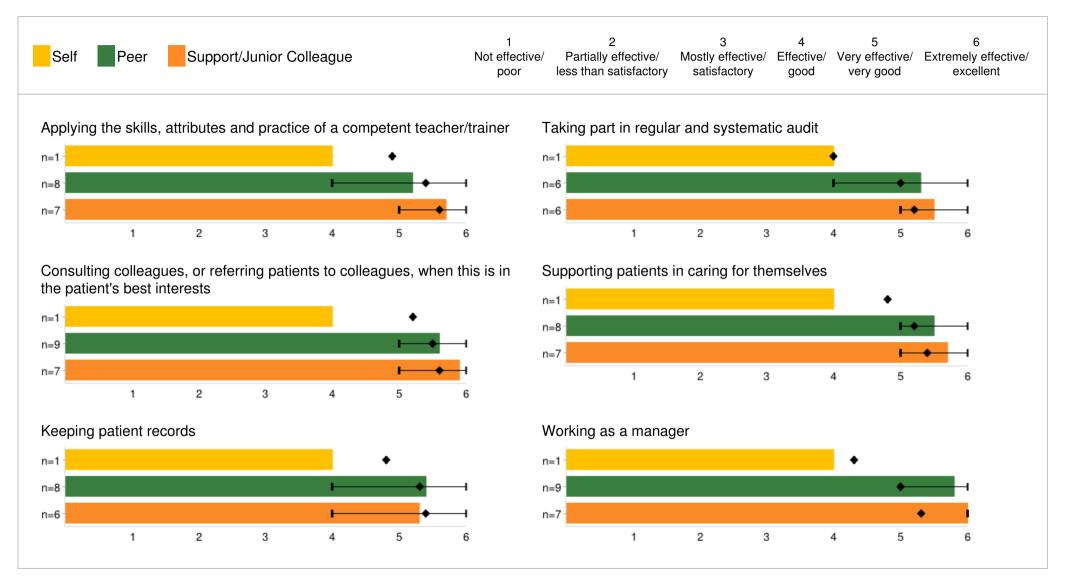
This chart shows the difference between your average self rating and your colleagues average rating within each domain of the questionnaire.



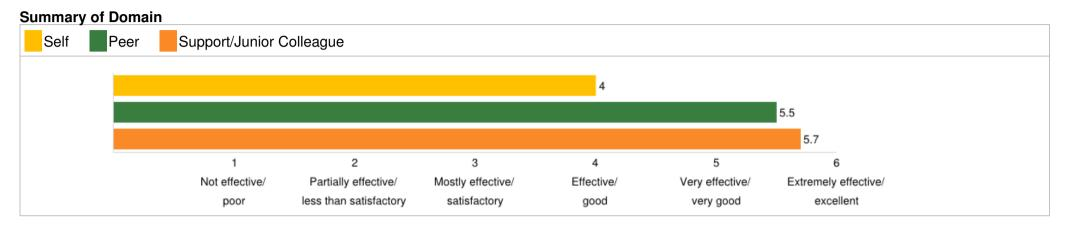
### Domain 1: Knowledge, Skills and Performance

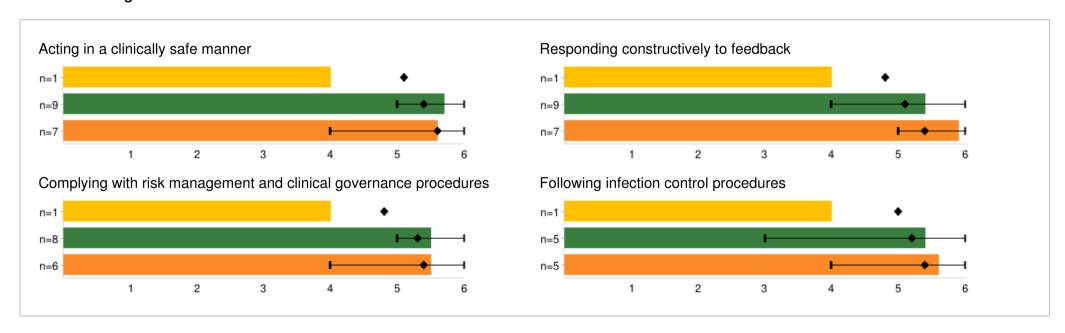


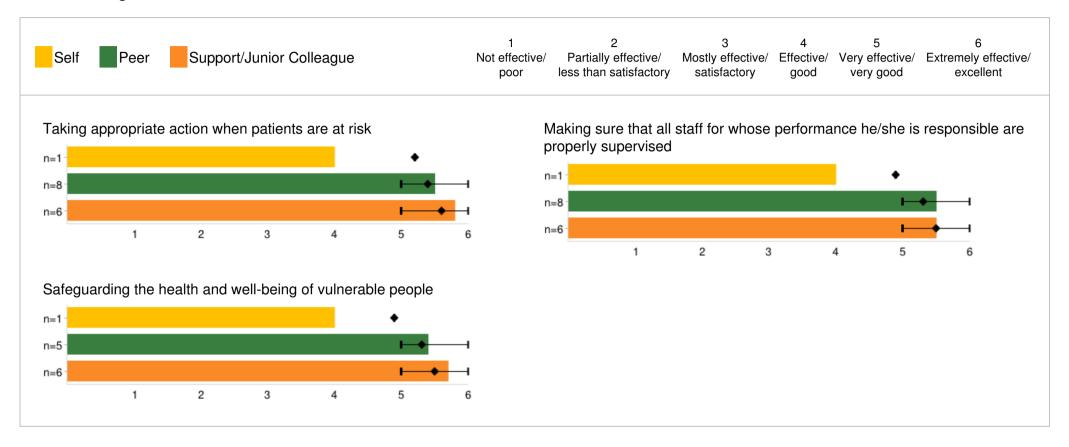




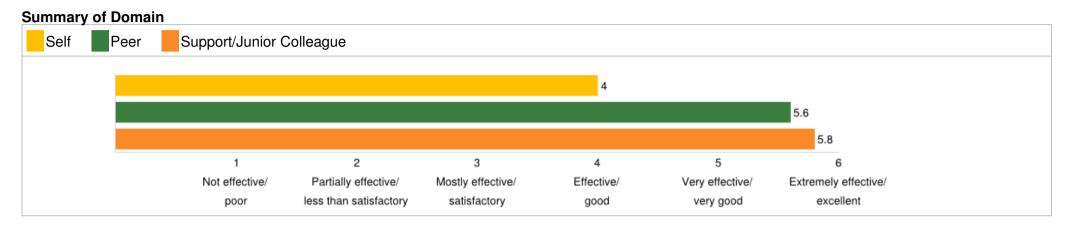
### Domain 2: Safety and Quality

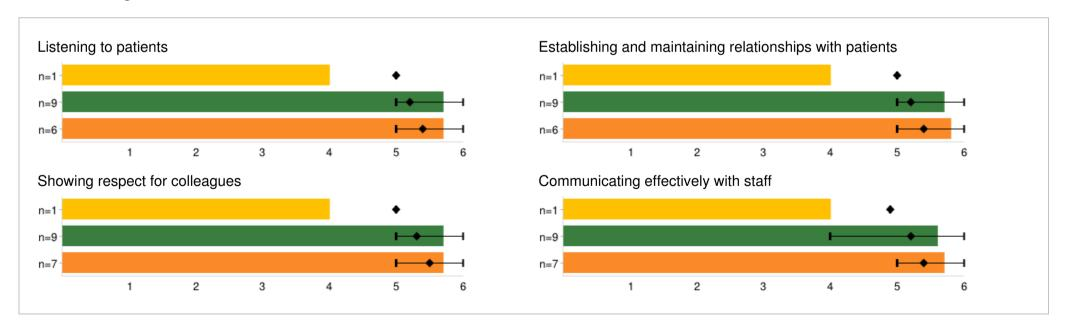


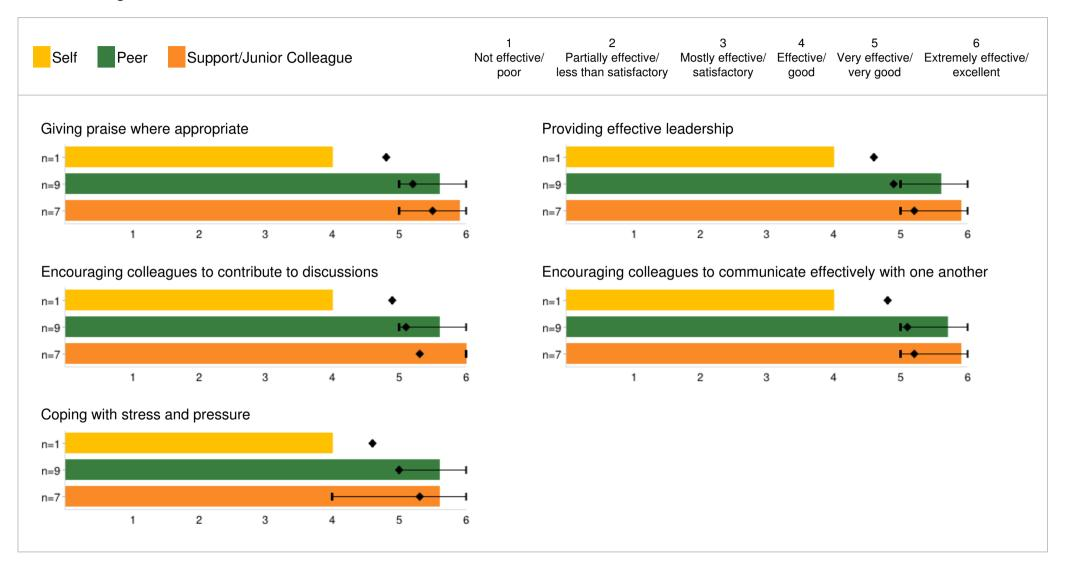




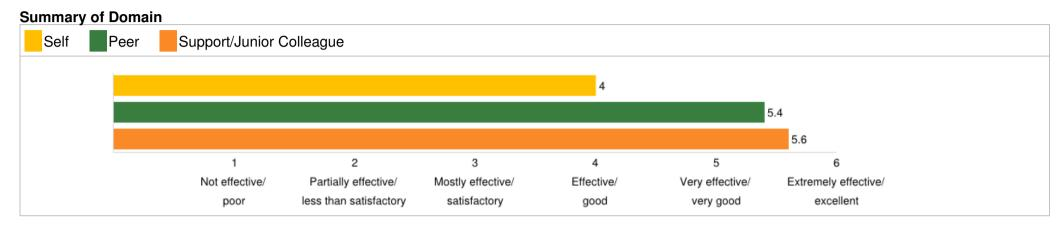
## Domain 3: Communication, Partnership and Teamwork

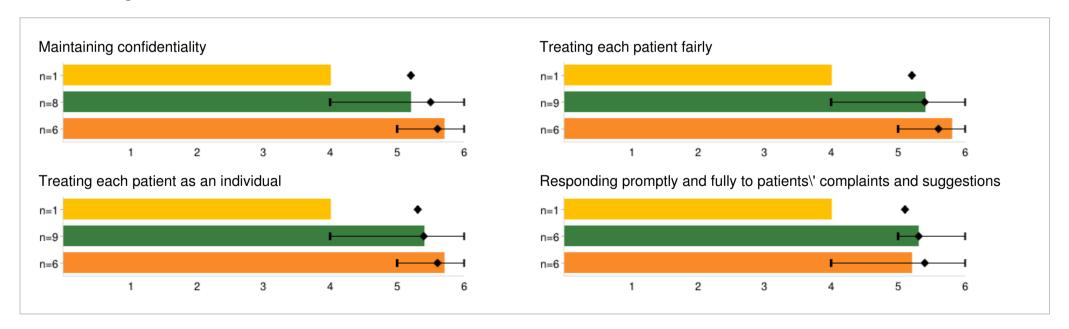






# Domain 4: Maintaining Trust







# **Professional Integrity**

Do you have any concerns about this persons professional integrity that impacts on their ability to perform their duties as a doctor?

Relationship	No Concerns	Some Concerns	Serious Concerns
Self	1	0	0
Peer	9	0	0
Support/Junior Colleague	7	0	0

### Health

Do you have any concerns about this persons health that impacts on their ability to perform their duties as a doctor?

Relationship	No Concerns	Some Concerns	Serious Concerns
Self	1	0	0
Peer	9	0	0
Support/Junior Colleague	7	0	0

#### **EDGECUMBE DOCTOR 360°**

23 Berkeley Square, Clifton, Bristol, BS8 1HP Tel: +44 (0)117 9258822

Fax: +44 (0)117 9257799 Email: support@edgecumbe.co.uk

Web: www.doctor360.co.uk